ROWS #	A	B
4	51.75	56.00
6	59.75	64.00
8	65.75	70.00

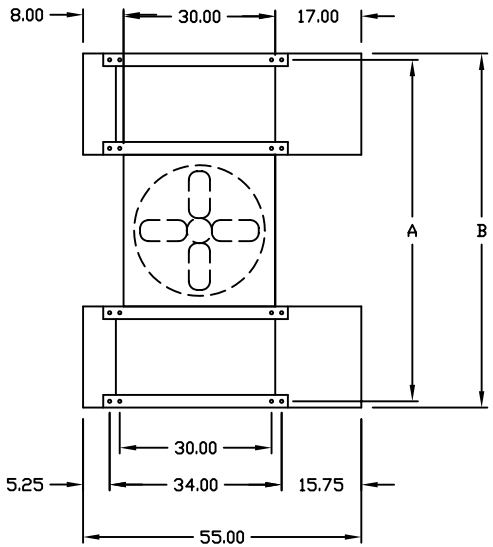

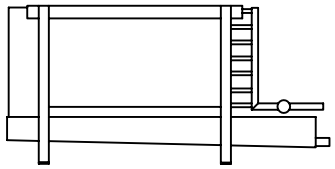

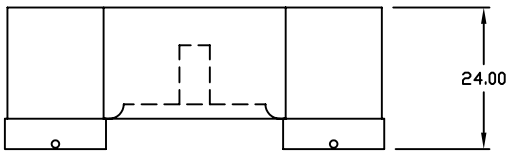

DESIGN SPECIFICATIONS		UNITS
UNIT COOLING CAPACITY		BTUH
ROOM TEMPERATURE		°F
SUCTION TEMPERATURE		°F
REFRIGERANT		–
AIR FLOW RATE		CFM
EXTERNAL STATIC PRESSURE		INWG
NOMINAL FIN SPACING		FINS/IN
TOTAL SURFACE AREA		FT^2
APPROXIMATE WEIGHT		LBS.

NO.	CHANGE DESCRIPTION	DATE	CHK'D
	REVISIONS		

SALES ORDER:
LINE:
CUSTOMER P.O.:
CUSTOMER NAME:
JOB NAME:
TAG UNIT:
MODEL: STC1F 24"
ITEM NO.:
NO. REQ'D:
DATE:
DRAWN:
SHEET
REV.
TOLERANCE: ±0.50"